

EW/Sec/2023-24/109

August 4, 2023

BSE Limited	National Stock Exchange of India Limited
P J Towers,	Exchange Plaza,
Dalal Street, Fort,	Bandra Kurla Complex, Bandra (E),
Mumbai - 400 001.	Mumbai – 400 051.
Scrip Code: 532922	Symbol: EDELWEISS
Dalal Street, Fort, Mumbai - 400 001.	Bandra Kurla Complex, Bandra (E), Mumbai – 400 051.

Dear Sir/Madam,

Sub: Business Update on Life Insurance Business

Please find enclosed herewith the business update (in INR) of Edelweiss Tokio Life Insurance Company Limited, a subsidiary of the Company.

Kindly take the same on record.

Thanking you,

Yours faithfully, For Edelweiss Financial Services Limited

Tarun Khurana Company Secretary

Encl.: as above



zindagi unlimited

Edelweiss Tokio Life Insurance



Contents



Edelweiss Tokio



01 | Industry

02 | ETLI

03 | Way Forward

* Indian Market

* Increasing financialization of savings and access to diverse instruments has led to savings being channelled to beyond fixed deposits

***** Insurance Opportunity

* Opportunity to significantly grow Insurance Penetration and leverage Protection Gap in the years to come

* Life Insurance Industry Performance

* Indian life insurance industry has leveraged above trends to gain and maintain a steady growth momentum

Financialization of Savings significantly increasing savings opportunity in India

Indian Market

Growing preference as a savings avenue



Movement towards Other Financial Instruments Households Savings Composition Financial Savings Mix Currency & Deposit Life Insurance Mutual Funds Alternative Investment Funds Retirement Funds Physical Savings Financial Savings Life Insurance Portfolio Management Services Fixed Deposits Provident/Pension Funds Others 10% CAGR 13% 15% 22% 135 47% 16% CAGR 52% 59% 17% 21% 108 23% 18% 16% 63 17% 53% 48% 52% 41% 48% 38% **FY20** FY21 FY22 2017 2022 2017 **FY20** FY21 **FY22 Financial Assets: Investment Industry Assets:**

Grown at a faster pace in the past 5 years compared to bank deposits

170

2022

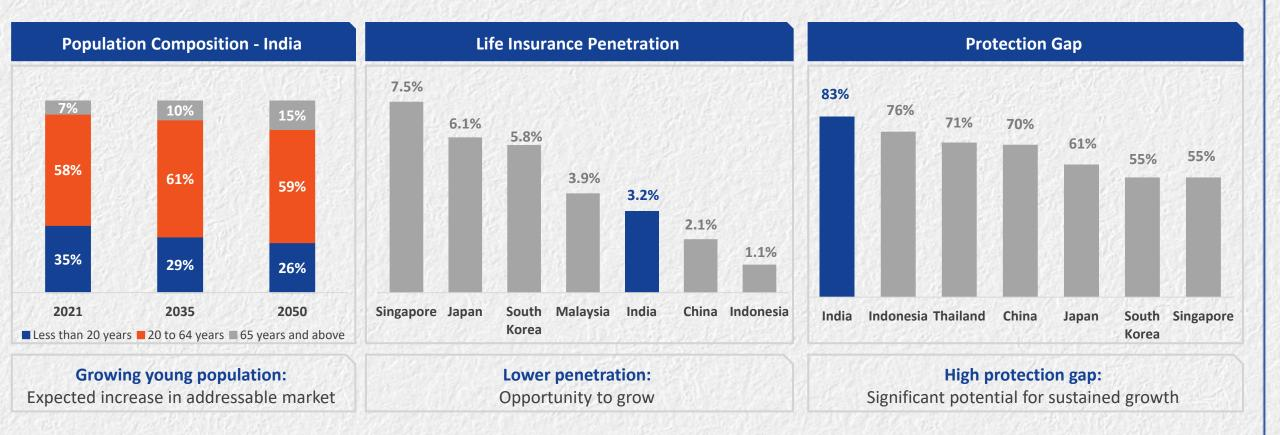
Amount in ₹ Crore

Favourable demographic spread offers robust opportunity to insurers

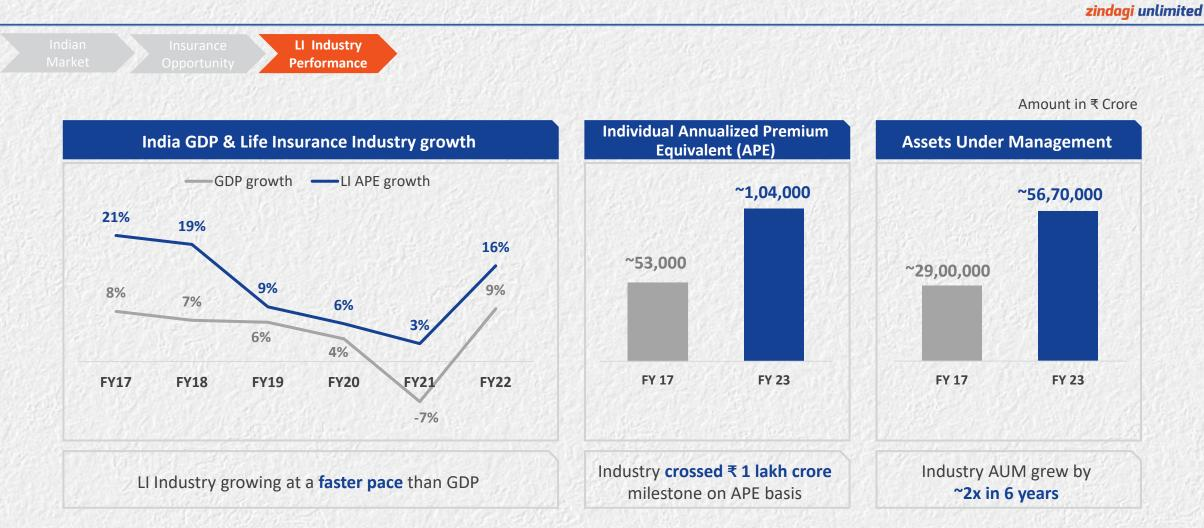


Indian Insurance L Market Opportunity Po

Performance



Life insurance industry has capitalised on the opportunity



6

Edelweiss

*



01 | Industry

02 | ETLI

03 | Way Forward

***** Our key tenets of Value Creation

- Steady growth path across parameters has been driven by our consistent strategic approach
- * Superior quality and efficiency have been the cornerstones of our performance

* Innovation drives our **customer-centric** strategy to build Trust, foster Loyalty and ensure Long-term commitment

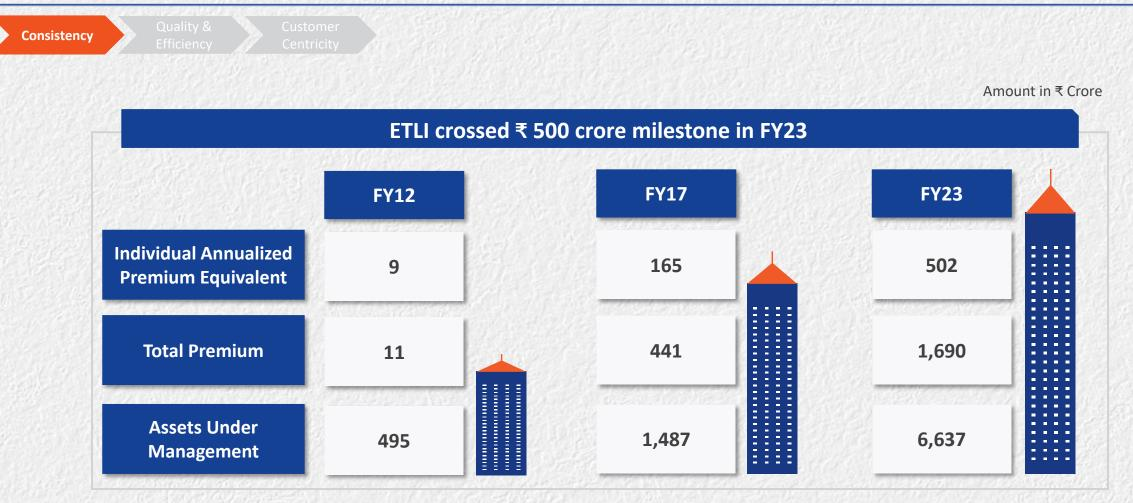


Consistency

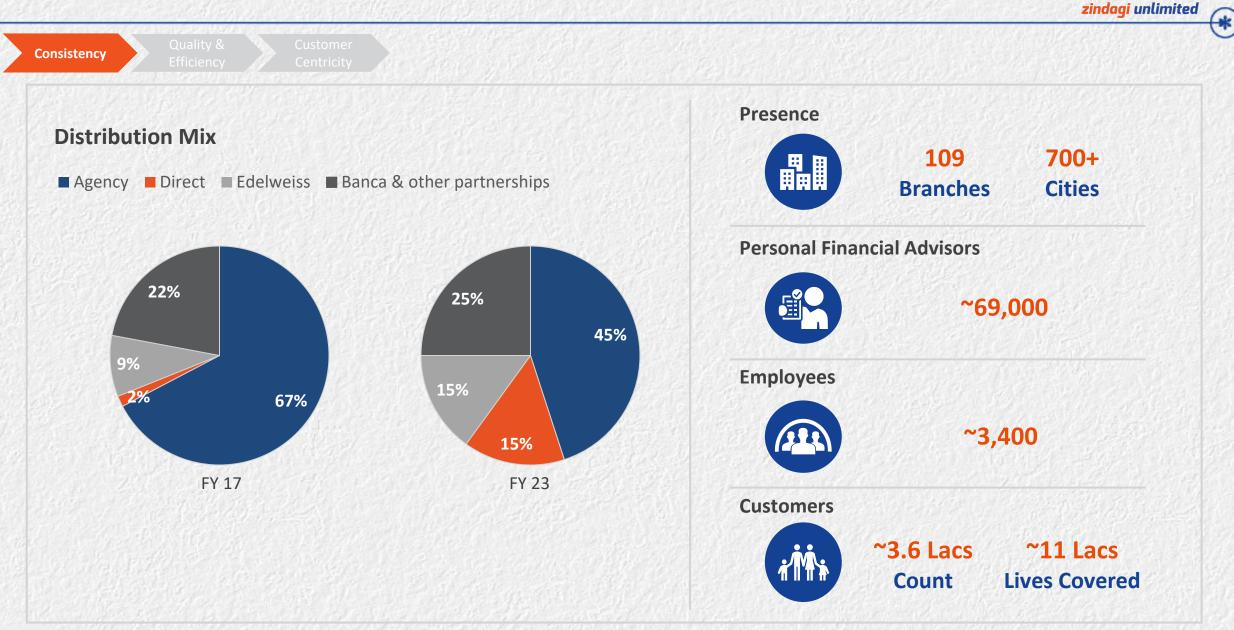
E

Achieved 44% CAGR growth since inception

Edelweiss



With a well-balanced and expanding distribution mix



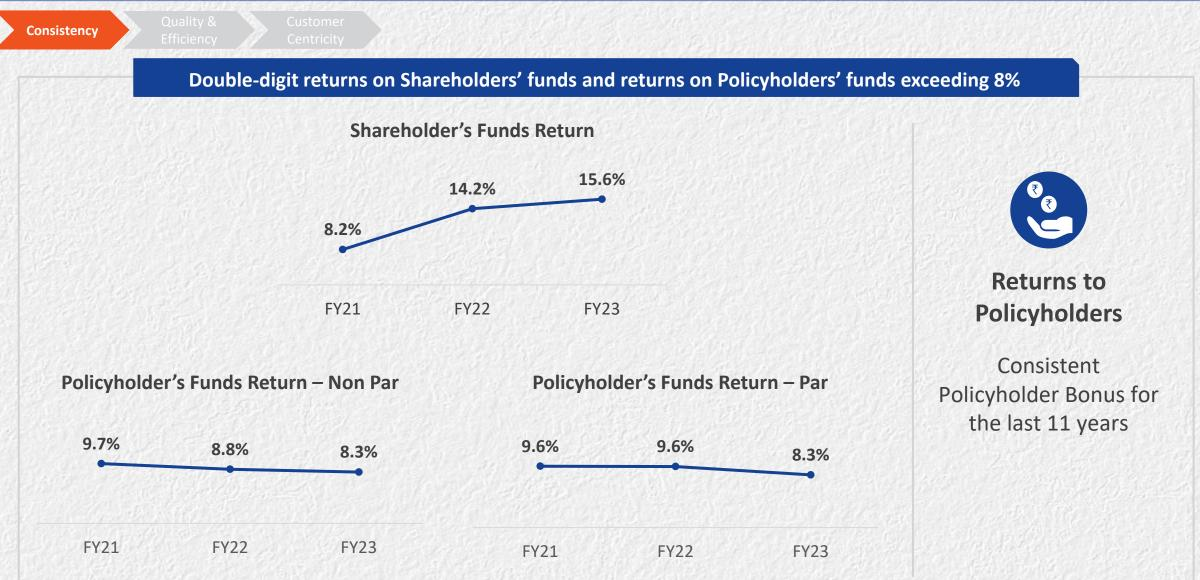
Edelweiss

Tokio

While delivering superior returns



10

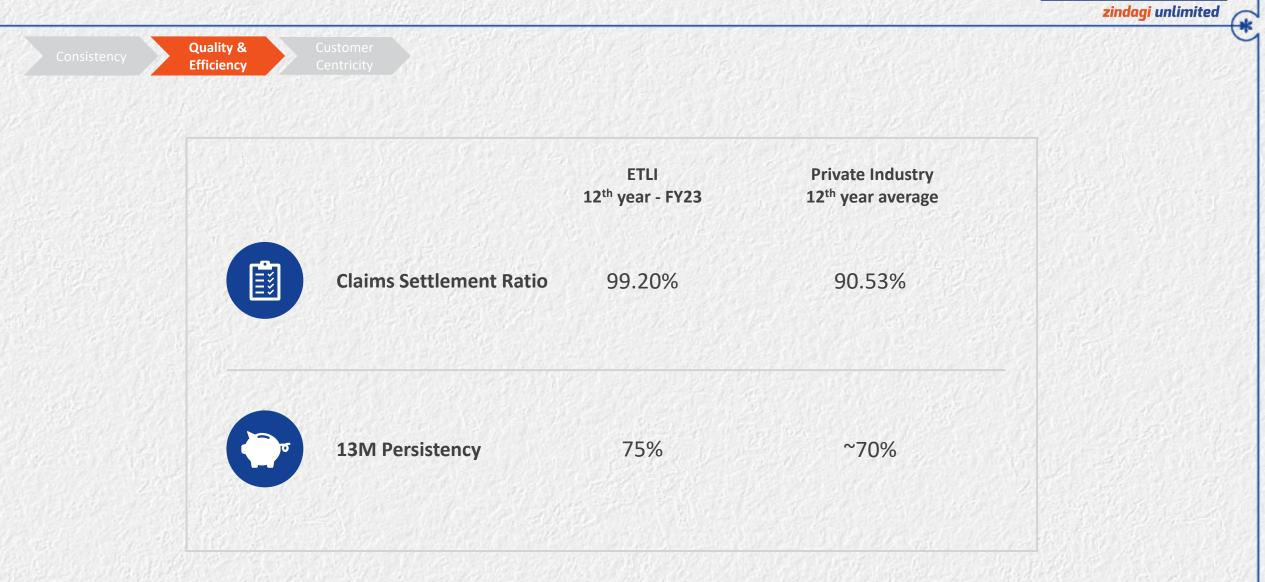




Quality & Efficiency

æ

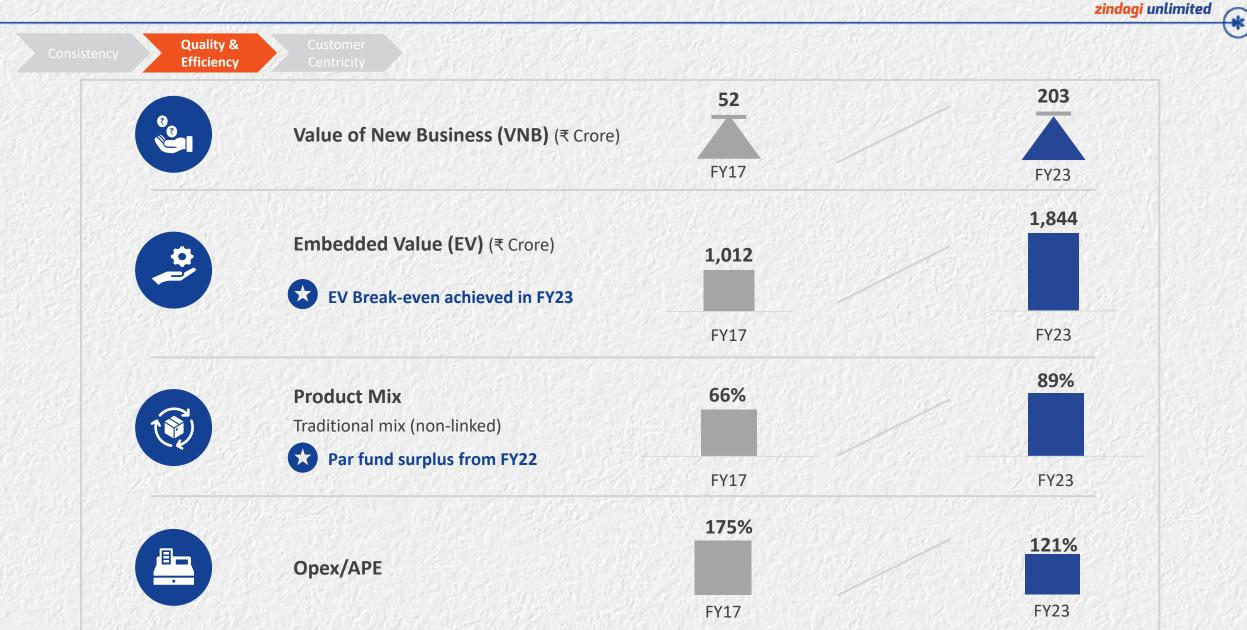
Superior quality in the 12th year as compared to industry



Edelweiss

0

While driving optimal margins and capital efficiency

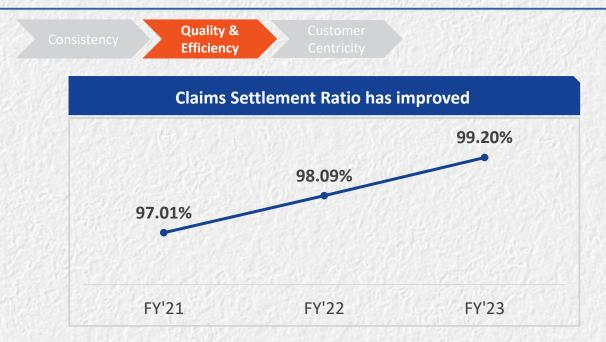


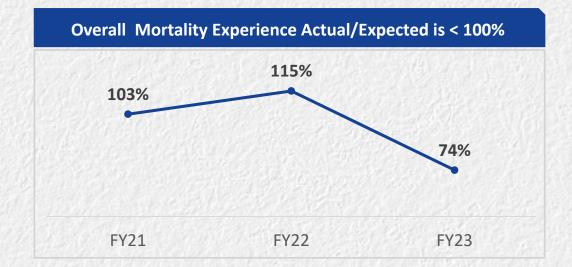
14

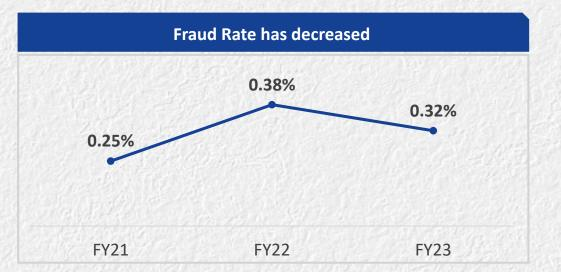
Edelweiss

With robust risk management practices











Winning accolades across the board





And recognized as Great Place To Work – 3rd year in a row



Edelweiss

Tokio

*



Customer Centricity

(

Innovation, the catalyst behind our customer-centric approach

nsistency Quality & Customer Efficiency Centricity

-)

E

Industry 1st products and features

Our competitive edge is creating innovative products with focus on customer satisfaction

Personalization



Edelweis

zindagi unlimited

From earlier Vijaypath - Industry first approach to personalisation of solutions to U Unlimited (U2) - new digital advisory & need based product recommendation tool

Digital Sales Enablement



Single Platform for all activities, **Analytical tools** and real time visibility of data, Digital training interventions through Learning Management System, Mobile App etc.

Instant Issuance Capabilities

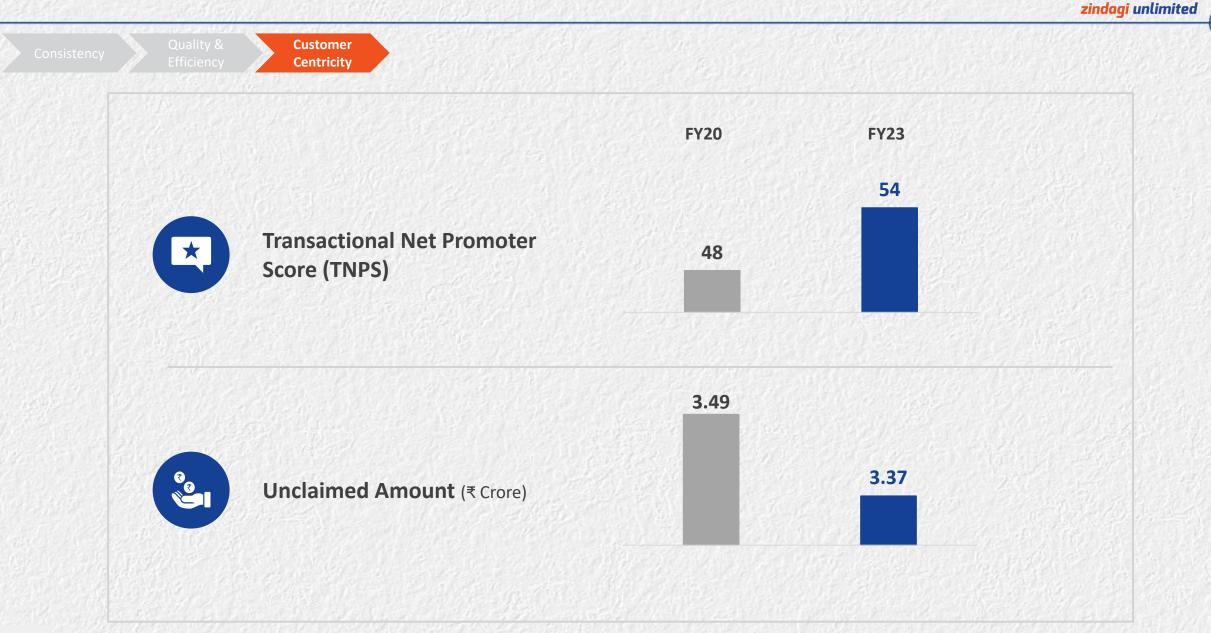
Best-in-class customer onboarding, state-of-art **workflow-based solution** and **Do-It-Yourself** capabilities

Our product suite with countless Industry Firsts

Edelweiss Tokio zindagi unlimited



Driving excellence through performance in key metrics



Edelweiss

*

Tokio

*



Way Forward

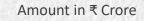
E

Focus on our strategic drivers will fuel growth





Edelweiss







This document may contain certain forward - looking statements, which are tentative, based on current expectations of the management of Edelweiss Tokio Life Insurance Company Ltd ("ETLI"). The results in future may vary from the forward-looking statements contained in this document due to various risks and uncertainties. These risks and uncertainties include, inter alia, the effect of economic and political conditions in India and outside India, volatility in interest rates and in the securities market, new regulations and Government policies that may impact the businesses of ETLI as well as its ability to implement the strategy. ETLI does not undertake any obligation to update these statements. The presentation relating to financial performance of various businesses of ETLI herein is based on Management estimates. Certain numbers and figures may have been rounded off, re-casted, regrouped/reclassified in the interest of easier understanding, wherever required.

All information in this document has been prepared solely by ETLI and has not been independently verified by anyone else. This document is for information purposes only and any action taken by any person on the basis of the information contained herein is that person's responsibility alone and ETLI or its directors or employees will not be liable in any manner for the consequences of such actions. The company regularly posts all important information at its website www.edelweisstokio.in

- Slide 4 Physical savings include savings in the form of gold, silver, assets like land etc.. Movement towards Other Financial Instruments basis AUM (in INR Lakh Crore) of respective instruments | Value of AIFs refers to commitments raised ; Source RBI, CSO, Crisil Research
- Slide 5 Life Insurance penetration as on FY22, measured by premium as a % of GDP. Protection Gap considered as on 2019 | Protection gap = Protection amount that a household needs Protection amount actually purchased Source Swiss Re Research
- Slide 6 GDP at Constant Prices (Base Year : 2011-12) ; Source RBI, IRDAI Annual Report, Life Insurance Council, RBI Handbook, NSO
- Slide 9 Total Premium considered as First Year Premium+ Individual Renewal Premium+ Group Premium
- Slide 13 Persistency ratio is on premium basis for Individual (Regular Pay+ Limited Pay), corresponds to policies issued during the period Apr-Mar Simple Average used for Industry Average Calculation | Private Industry is excluding ETLI