

EW/Sec/2023-24/153

September 26, 2023

BSE Limited	National Stock Exchange of India Limited
P J Towers,	Exchange Plaza,
Dalal Street,	Bandra Kurla Complex,
Fort,	Bandra (E),
Mumbai – 400 001	Mumbai – 400 051
Scrip Code: - 532922	Symbol:- EDELWEISS

Dear Sir/ Madam,

Sub: 28th Annual General Meeting - Presentation

Please find attached the presentation made at the 28th Annual General Meeting of the Company held on September 26, 2023.

Kindly take the same on record.

Thanking you,

Yours faithfully,

For Edelweiss Financial Services Limited

Tarun Khurana Company Secretary

Encl. as above

Registered Office: Edelweiss House, off. C.S.T. Road, Kalina, Mumbai - 400 098 Tel No.: +91 022 4079 5199

Email: cs@edelweissfin.com Website: www.edelweissfin.com





Edelweiss Financial Services Limited 28th Annual General Meeting

Contents



•	FY23 - Update on the year	<u>3</u>
•	FY19 to FY23 - Looking back to steer ahead	<u>9</u>
•	Intrinsic Value - Our compass	<u>26</u>

The year gone by; some wins & others in the making



Nuvama demerger complete, 30% shares allotted to shareholders, listing done

Ex-Insurance PAT grew 51% YoY

Customer reach grows 36% YoY; added ~1.5 Mn customers in year

Wholesale asset reduction of ~40% in the year

Balance sheet remains robust with well capitalised businesses and comfortable liquidity

Edelweiss at a glance – Year ended Mar 23

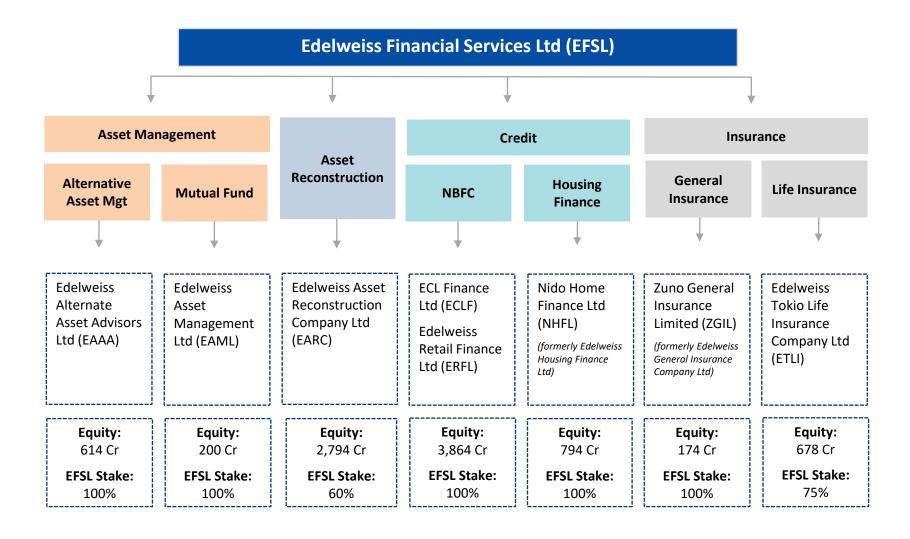


Net Worth	Ex-Insurance PAT	BVPS
INR 8,502 Cr	INR 610 Cr	INR 72
		(FV ₹1)

Net Debt	Liquidity as a % of Debt
INR 16,360 Cr	15%

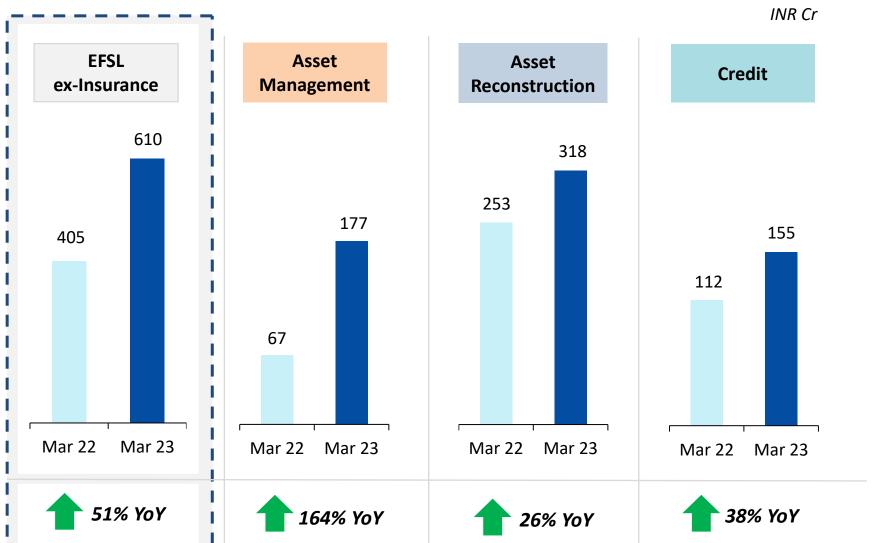
Diversified with high quality and well capitalised businesses





Year-on-Year growth in PAT





Earnings distribution across businesses



INR Cr

		INR Cr
Ducinosa	Year E	inded
Business	Mar 23	Mar 22
Alternatives Asset Management	159	47
Mutual Fund	18	20
Asset Reconstruction	318	253
NBFC	139	98
Housing Finance	16	14
General Insurance	(125)	(105)
Life Insurance	(199)	(206)
Wealth Management	132	97
BMU & Corporate	(53)	(6)
EFSL Consolidated PAT (Pre MI)	405	212
(Less) Minority shareholders' PAT	61	23
EFSL Consolidated PAT (Post MI)	344	189
EFSL Ex-Insurance PAT (Post MI)	610	405

Robust and well capitalised balance sheets



Businesses	Metric	Mar 23
NBFC	Capital Adequacy	34.3%
Housing Finance	Capital Adequacy	32.0%
Asset Reconstruction	Capital Adequacy	47.1%
Life Insurance	Solvency Ratio	220%
General Insurance	Solvency Ratio	180%



FY19 to FY23 - Looking back to steer ahead

FY19 - FY23, a phase of re-engineering



Our key strategic choices

- 1. Unlock value for shareholders Nuvama Wealth Management
- 2. Robust growth across businesses Significant scale up in Asset Management and Insurance businesses
- **3. Building financial resilience** Reducing debt & wholesale assets
- **4. Simplifying our architecture** Seven independent businesses and a lean corporate office

FY19 - FY23, a phase of re-engineering

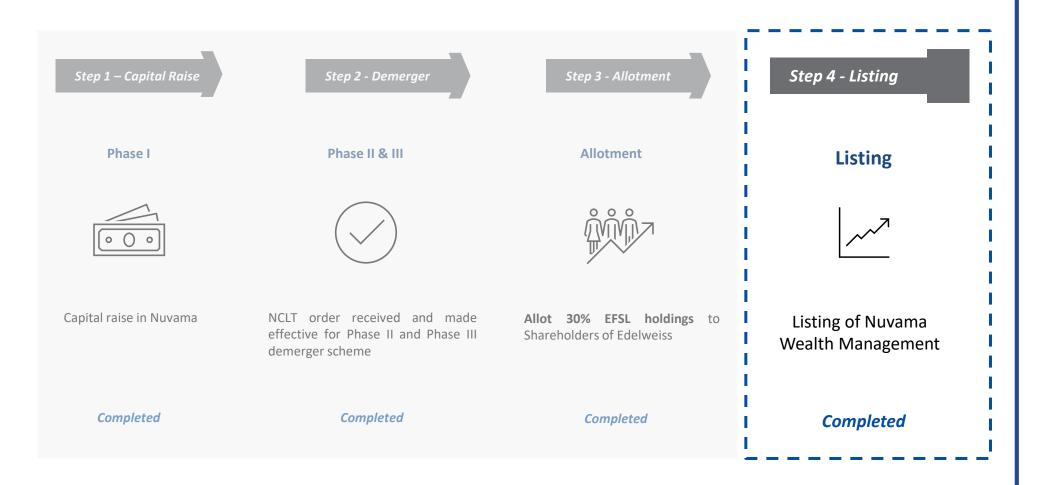


Our key strategic choices

- 1. Unlock value for shareholders Nuvama Wealth Management
- **2. Robust growth across businesses** *Significant scale up in Asset Management and Insurance businesses*
- **3.** Building financial resilience Reducing debt & wholesale assets
- **4. Simplifying our architecture** Seven independent businesses and a lean corporate office

Value unlock and Nuvama listing completed



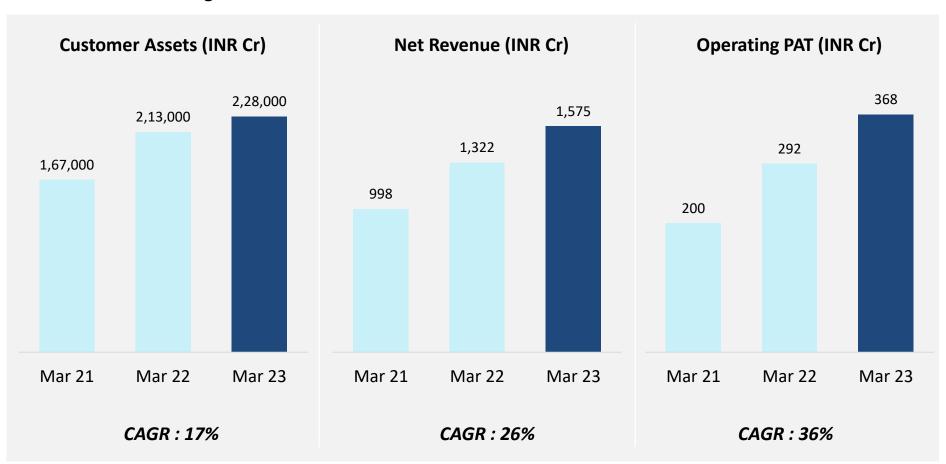


1

Quality business in a high growth opportunity segment



Nuvama Wealth Management



PAT for the quarter ended Jun 23 at INR 123 Cr, nearly tripled YoY

FY19 - FY23, a phase of re-engineering

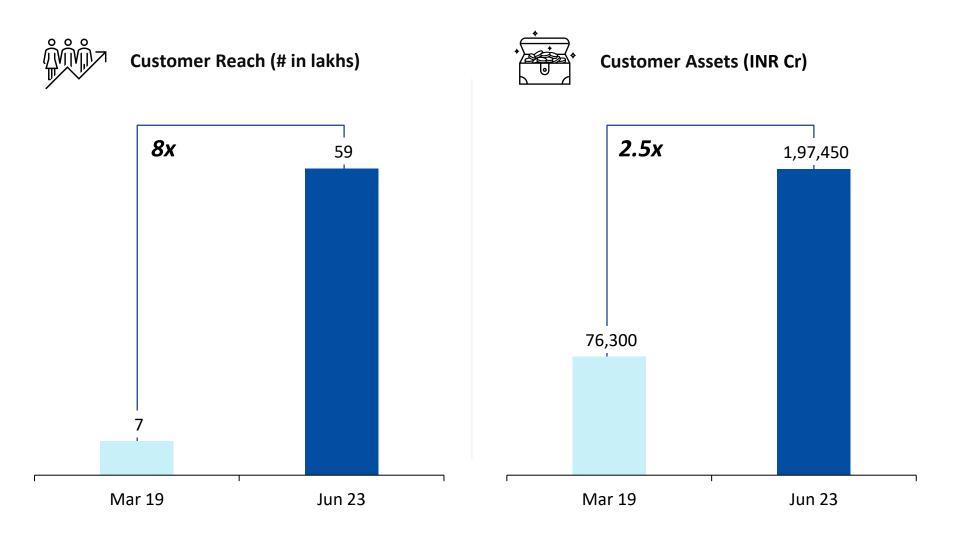


Our key strategic choices

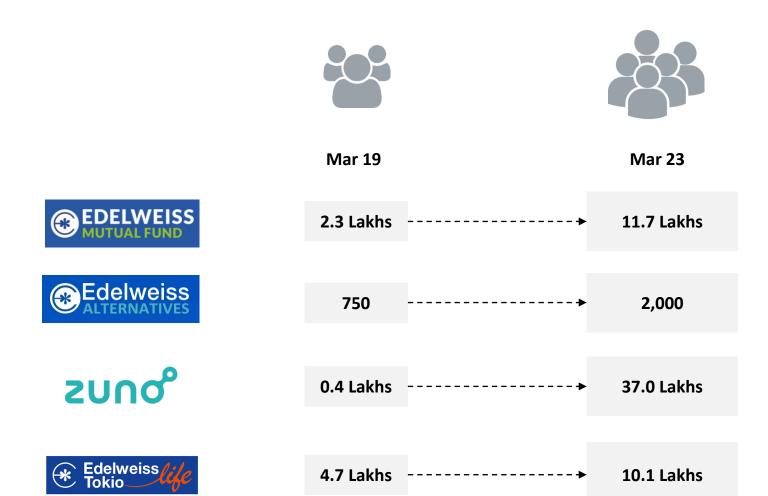
- 1. Unlock value for shareholders Nuvama Wealth Management
- **2. Robust growth across businesses** *Significant scale up in Asset Management and Insurance businesses*
- **3.** Building financial resilience Reducing debt & wholesale assets
- **4. Simplifying our architecture** Seven independent businesses and a lean corporate office

2 Customer reach grew 8-fold in the past 4 years





Led by scale up in Asset Management & Insurance businesses

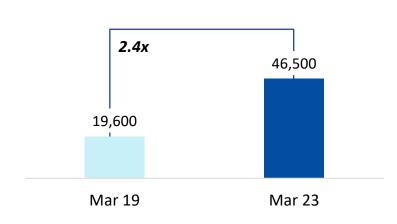


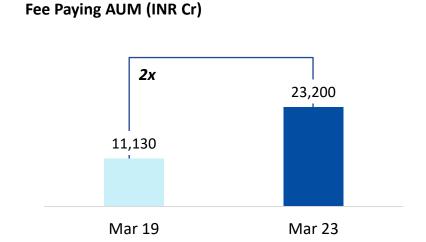
Asset Management – AUM quadrupled in 4 years



Alternative Asset Management

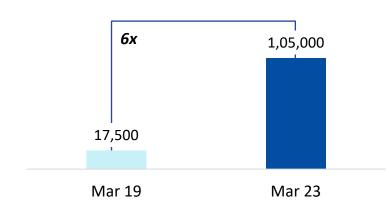
Asset Under Management (INR Cr)



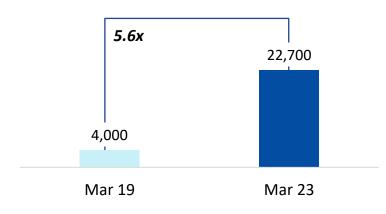


Mutual Fund

Asset Under Management (INR Cr)



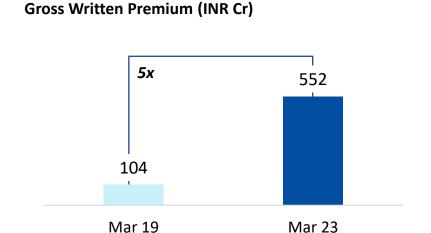
Equity AUM (INR Cr)

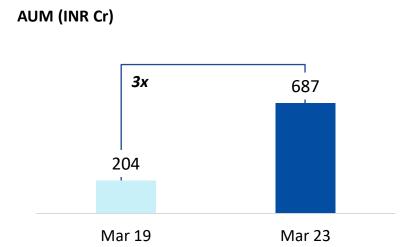


Insurance – consistently outpacing industry growth



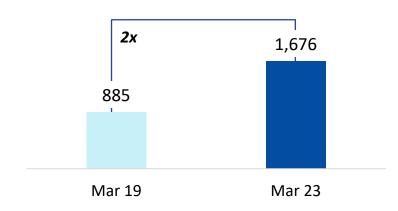
General Insurance



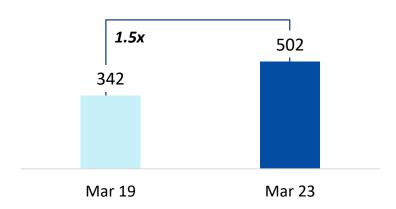


Life Insurance

Gross Premium (INR Cr)



Individual Annualized Premium Equivalent (INR Cr)



FY19 - FY23, a phase of re-engineering



Our key strategic choices

- 1. Unlock value for shareholders Nuvama Wealth Management
- **2. Robust growth across businesses** *Significant scale up in Asset Management and Insurance businesses*
- **3. Building financial resilience** Reducing debt & wholesale assets
- **4. Simplifying our architecture** Seven independent businesses and a lean corporate office



3 Debt reduced from INR 45,000 Cr to INR 17,000 Cr in 4 years

I	1	۷	I	₹	C	

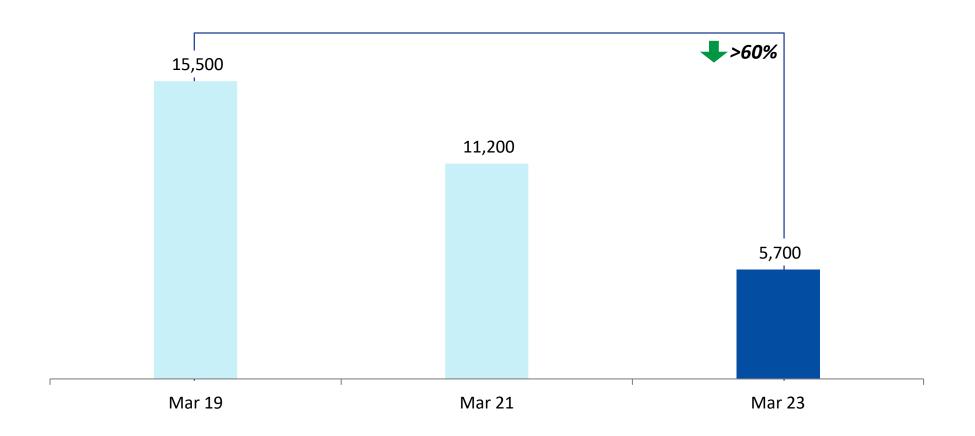
Debt	Mar 19	Mar 20	Mar 21	Mar 22	Mar 23	Jun 23
NBFC	24,800	19,900	15,000	10,200	7,910	6,640
Housing Finance	4,470	3,860	3,000	2,300	1,850	1,655
Alternatives	135	-	-	-	245	260
Asset Reconstruction	4,830	4,375	3,200	3,100	2,915	2,330
BMU & Corporate	11,000	5,665	4,600	5,100	6,340	6,595
Total Debt	45,235	33,800	25,800	20,700	19,260	17,480
(less) Liquidity	5,300	5,050	6,800	2,300	2,900	2,100
Net Debt	39,935	28,750	19,000	18,400	16,360	15,380



Wholesale assets reduced by more than 60%



ECLF wholesale assets (INR Cr)



Expect momentum to continue

FY19 - FY23, a phase of re-engineering



Our key strategic choices

- 1. Unlock value for shareholders Nuvama Wealth Management
- **2. Robust growth across businesses** *Significant scale up in Asset Management and Insurance businesses*
- **3.** Building financial resilience Reducing debt & wholesale assets
- **4. Simplifying our architecture** Seven independent businesses and a lean corporate office



4 Seven High-Quality Independent Businesses



Edelwei	ss Financial Se	ervices Ltd	
		AUM	PAT
Asset	Alternative Asset Mgt	INR 46,500 Cr	INR 159 Cr
Management	Mutual Fund	INR 1,05,000 Cr	INR 18 Cr
- Asset Reconstruction		INR 37,100 Cr	INR 318 Cr
	NBFC	INR 7,847 Cr	INR 139 Cr
_ Credit	Housing Finance	INR 4,115 Cr	INR 16 Cr
Incurs	General Insurance	INR 687 Cr	INR (125) Cr
Insurance	Life Insurance	INR 6,637 Cr	INR (199) Cr



Corporate Office - Lean & Agile



Role of the Corporate Office

- Capital allocation
- Equity and liquidity management
- Governance and oversight
- Leadership development & evaluation

Corporate Office – from FY20 till now

- Lean corporate office; employee headcount moved from 600 to 70 post unbundling
- Employee fixed cost reduced by 63%

Corporate Office – Balance sheet snapshot



Corporate Debt of INR 6,600 Cr is backed by two categories of assets:

1 Liquidable Assets

Assets which can be liquidated in the near future

INR Cr

Credit Assets	1,400
GP Investment in EAAA Funds	1,300
Property	900
Total	6,100

2 Equity stake sale in businesses

Potential to dilute for capital raising and strengthening business

INR Cr

EFSL's share in Business Intrinsic Value	23,900

Refer slide 30 for a detailed view



Intrinsic Value - Our Compass

"Intrinsic value is an all-important concept that offers the only logical approach to evaluating the relative attractiveness of investments and businesses"

- Warren Buffett

Our north star in the voyage - Intrinsic Value (IV)



Why Intrinsic Value?

- Markets in the mid-term may over or undervalue businesses, align over the long-term
- We are focused on creating the value and believe over time markets will align
- Measuring IV keeps us focused and informs our capital allocation decisions

Our Methodology

- Evaluate businesses using financial, operating metrics and qualitative parameters hence is subjective
- Analyze how public and private markets assign value to a business
- Multiples derived from our insights and engagement with market participants (investors, analysts etc.)
- Annual refresh

Performance across key business metrices



				INR Cr
Business	Metric	FY23	FY22	Growth
Alternative Asset Mgt	Assets under Management (AUM)	46,500	30,500	52%
Alternative Asset Wigt	Fee Paying AUM	23,200	17,600	32%
Mutual Fund	Assets under Management (AUM)	1,05,000	85,000	24%
Watuu Funa	• Equity AUM	22,740	19,600	16%
General Insurance	Gross Written Premium (GWP)	552	360	53%
General insurance	Assets under Management (AUM)	687	457	50%
Life Insurance	Embedded Value (EV)	1,844	1,575	17%
Life Insurance	Value of New Business (VNB)	203	189	7%
	• Equity	2,794	2,476	13%
Asset Reconstruction	• Recoveries	7,530	6,900	9%

Our estimation of IV and its movement YoY

INR Cr	FY23 Business Intrinsic Value	FY22 Business Intrinsic Value	Growth
Alternative Asset Mgt	5,575	4,150	34%
Mutual Fund	4,200	3,500	20%
General Insurance	3,200	2,250	42%
Life Insurance	5,150	4,750	8%
Asset Reconstruction	3,450	3,100	11%
NBFC	4,400	4,400	-
Housing Finance	1,500	1,500	-

Edelweiss' share in IV and its movement YoY

	_			INR C	
Business	Edelweiss' Stake	FY23 – Edelweiss' Share	FY22 – Edelweiss' Share	YoY Change	
Alternative Asset Mgt	100%	5,575	4,150	34%	
Mutual Fund	100%	4,200	3,500	20%	
General Insurance	100%	3,200	2,250	42%	
Life Insurance	75%	3,875	3,150	23%	
Asset Reconstruction	60%	2,050	1,900	8%	
NBFC	80%	3,500	3,500	-	
Housing Finance	100%	1,500	1,500	-	
Total		23,900	19,950	20%	
Corporate Assets		3,900	4,200	(7%)	
(Less) Net Corporate Debt		4,400	4,700	(6%)	
		23,400	19,450	20%	

Safe Harbour



DISCLAIMER:

This presentation and the discussion may contain certain words or phrases that are forward - looking statements, which are tentative, based on current expectations of the management of Edelweiss Financial Services Ltd. or any of its subsidiaries and associate companies ("Edelweiss"). Actual results may vary from the forward-looking statements contained in this presentations due to various risks and uncertainties. These risks and uncertainties include the effect of economic and political conditions in India and outside India, volatility in interest rates and in the securities market, new regulations and Government policies that may impact the businesses of Edelweiss as well as the ability to implement its strategy. The information contained herein is as of the date referenced and Edelweiss does not undertake any obligation to update these statements. Edelweiss has obtained all market data and other information from sources believed to be reliable or are its internal estimates unless otherwise stated, although its accuracy or completeness can not be guaranteed. Some part of the presentation relating to business wise financial performance, ex-insurance numbers, balance sheet, asset books of Edelweiss and industry data herein is reclassified/regrouped based on Management estimates and may not directly correspond to published data. The numbers have also been rounded off in the interest of easier understanding. Numbers have been re-casted, wherever required. Prior period figures have been regrouped/reclassified wherever necessary. FY19, FY20, FY21,FY22 and FY23 Numbers are as per IndAS whereas the rest are as per IGAAP. All information in this presentation has been prepared solely by the company and has not been independently verified by anyone else.

This presentation is for information purposes only and does not constitute an offer or recommendation to buy or sell any securities of Edelweiss. This presentation also does not constitute an offer or recommendation to buy or sell any financial products offered by Edelweiss. Any action taken by you on the basis of the information contained herein is your responsibility alone and Edelweiss or its directors or employees will not be liable in any manner for the consequences of such action taken by you. Edelweiss and/or its directors and/or its employees may have interests or positions, financial or otherwise, in the securities mentioned in this presentation.

Edelweiss Financial Services Limited Corporate Identity Number: L99999MH1995PLC094641 For more information, please visit www.edelweissfin.com

Safe Harbour



Slide 3,4 EFSL ex-insurance PAT is post-MI, PATs for businesses are pre-MI

Slide 3,15,16: Customer reach includes individuals covered under Group Insurance policies for LI and customer serviced since inception for GI

Slide 3,21: ECLF Wholesale Assets includes gross loan book and SR Investments, numbers rounded to nearest 100

Slide 3,4: Available Liquidity is calculated as on balance sheet date and includes high quality liquid assets and LAS book; Excludes Nuvama

Slide 4: Net worth includes MI, investment in CCD by CDPQ of INR 656 Cr and excludes Nuvama

Slide 4: Debt includes accrued interest, liabilities on market linked debentures and excludes CBLO, CDPQ CCD and securitisation liabilities;

Excludes Nuvama. Numbers rounded off to nearest multiple of 5.

Slide 4,20: Net Debt is calculated by reducing liquid assets from Gross Debt

Slide 5: NBFC equity includes investment in CCD by CDPQ of INR 656 Cr, All stakes have been rounded off to the nearest integer

Slide 5,6,7,16,17,20,23,28: EAAA numbers represent business performance numbers of Edelweiss Alternative Asset Advisors Ltd, Edelweiss Alternative Asset

Advisors Pte. Ltd, Sekura India Management Ltd and Edelweiss Real Assets Managers Ltd

Slide 6: Credit numbers are for ECLF, ERFL and EHFL entities

Slide 7,13: Nuvama numbers represent consolidated numbers of 4 key entities – Nuvama Wealth Management Ltd, Nuvama Wealth and

Investment Limited, Edelweiss Custodial Services Ltd, Nuvama Wealth Finance Ltd and 7 other entities

Slide 8: NBFC capital adequacy is calculated by combining Tier I & II capital and RWA of ECLF and ERFL entities

Slide 15,16: Customer Assets and Customer Reach are rounded off to nearest 100

Slide 15,17,23,28: AUM, FPAUM, Equity AUM are rounded off to nearest 100 Slide 17, 23,28: MF AUM includes strategies under Alternatives categories

Slide 18: Source for industry data - GI Council and LI Council

Slide 25,29,30: Numbers are indicative and based on management estimates

Slide 29,30: All numbers are rounded to nearest multiple of 25.

Slide 25: EFSL has increased its stake in the Life Insurance business to ~75% from guarter ended Sep 22